## BEST IN MIDWEST



TALENT FOR TOMORROW

### Here's what's happening globally.

## Global Megatrends



**Accelerating urbanization** 



Climate & resource scarcity



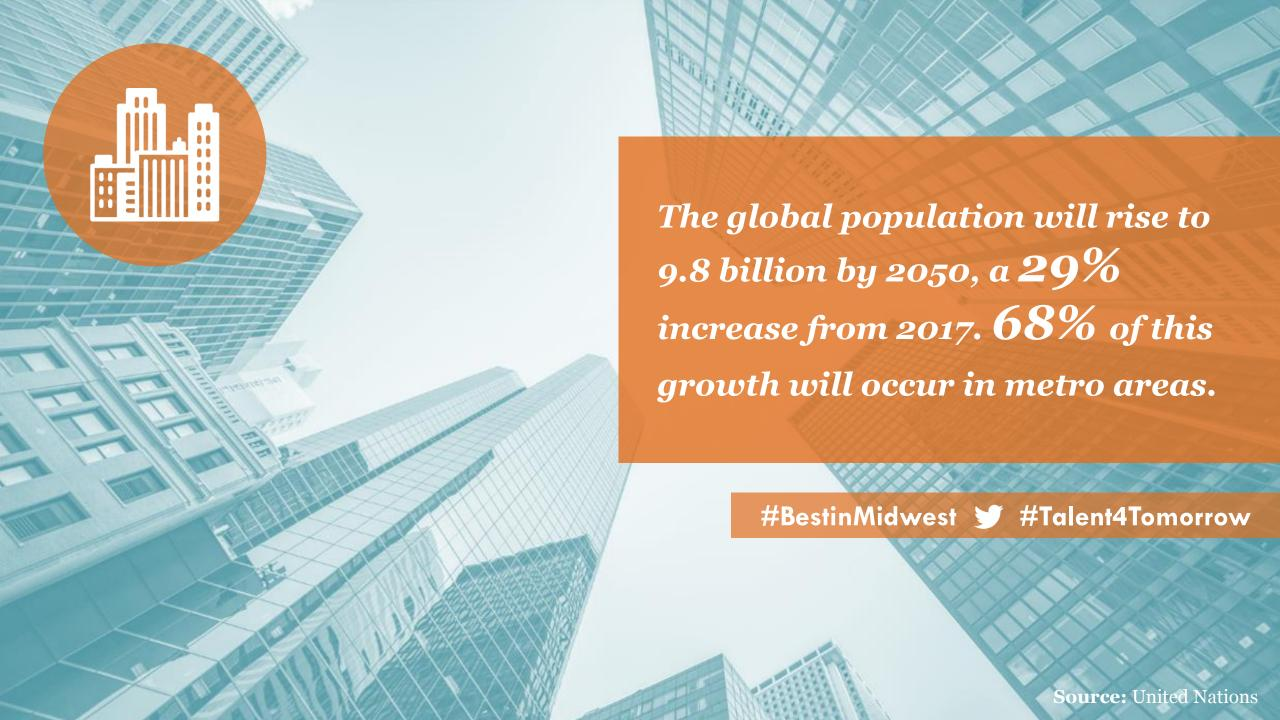
Shift in global economic power



Demographic changes



Technological breakthroughs









As of 2017, 4.36% of Missouri's electricity supply came from renewable sources, but all of the state's IOUs will reach at least 15% renewable electricity generation by 2021.

#BestinMidwest #Talent4Tomorrow

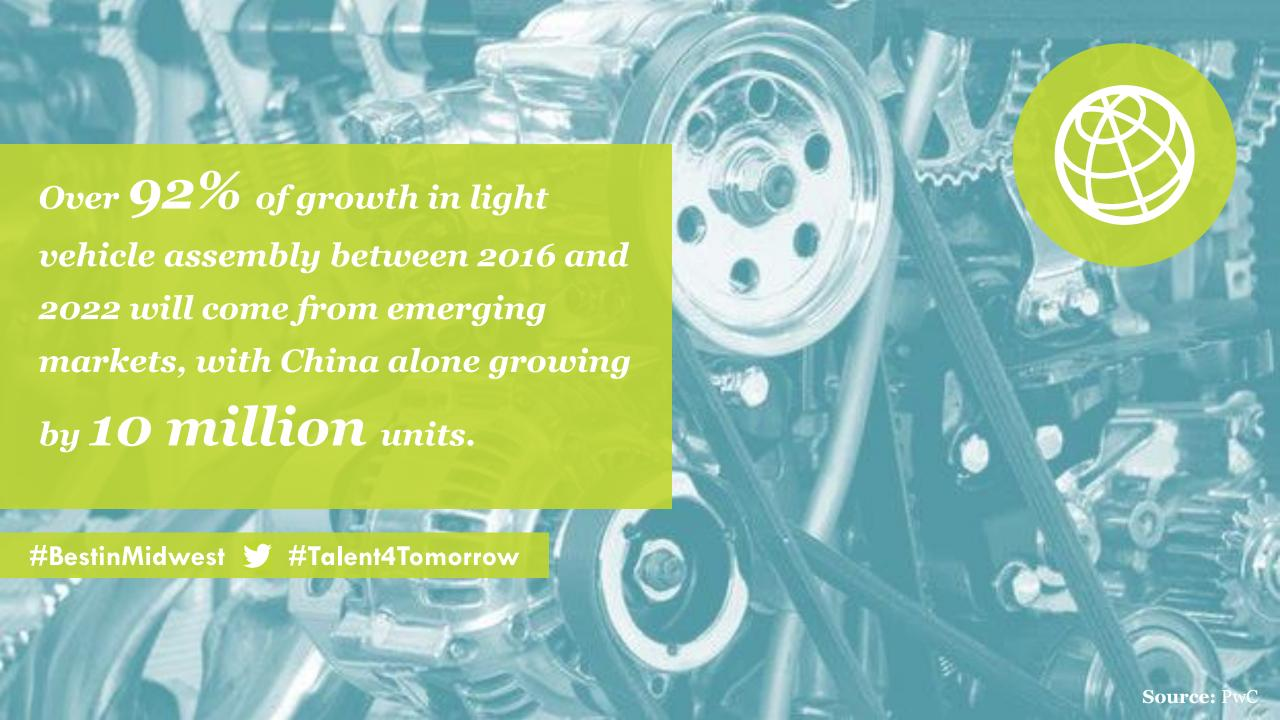


Source: World Bank





#BestinMidwest #Talent4Tomorrow







By 2030, **28%** of Missouri's population will be 60 or older.
By 2028, its working-age population will decline by **2%**.

#BestinMidwest #Talent4Tomorrow

**Source:** State of Missouri, Office of Health and Senior Services





In 2014, the U.S. labor force participation rate was 63%, down from a peak of 67% in the 1990s.

#BestinMidwest #Talent4Tomorrow











## Global Megatrends



**Accelerating urbanization** 



Climate & resource scarcity



Shift in global economic power



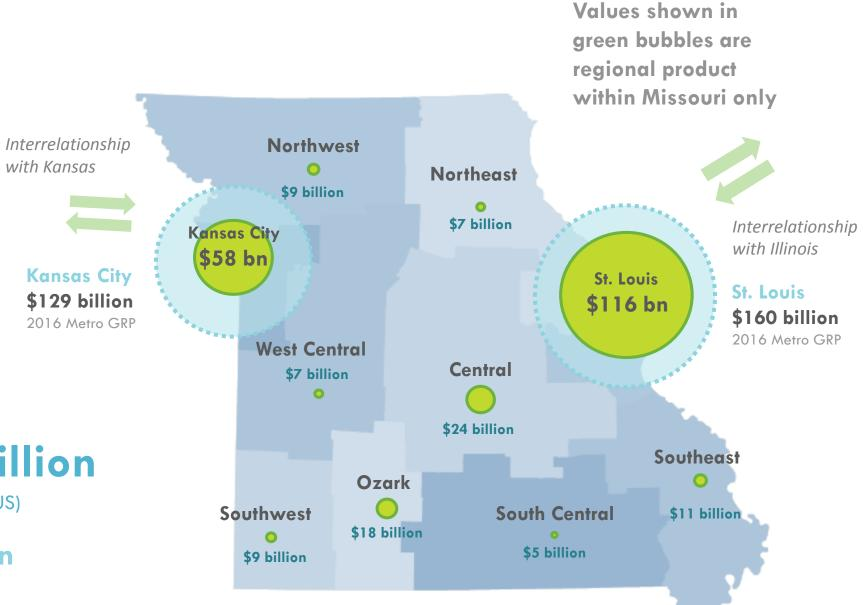
Demographic changes



Technological breakthroughs

## And in Missouri...

Missouri's
economy is
growing,
but that's
not the full
story.



State GDP: \$262 billion

(6.6% of the Midwest's economy, 1.6% of US)

Midwest GDP: \$3.974 trillion

### Missouri service sector jobs are growing fastest

### History

2006 – 2016 Employment Growth Rates

### **Future**

2016 – 2026 Projected Growth Rates

#### **Goods Producers**

Manufacturing, Construction, Mining

**A2.5**%

### **Services**

Trade, Transportation, Finance,
Professional Services, Healthcare, etc.

▲8.7%

#### Government

Federal, State, and Local

## Accelerating urbanization

Across the United States urban regions are growing fastest

Missouri from 2010 to 2017

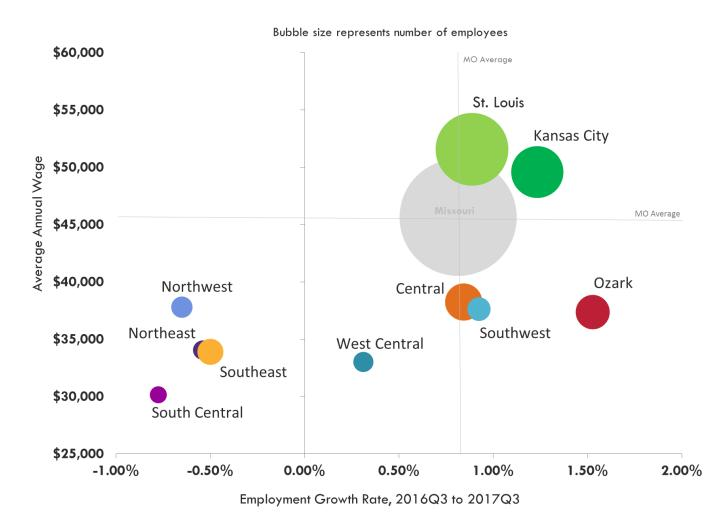
**▲3.2**%

Metro county population change

**V1.1%** 

Non-metro county population change

#### Missouri Regional Employment and Wages – 2016 to 2017 Change



Source: MERIC analysis of U.S. Bureau of Labor Statistics, Census of Employment and Wages

## out of 14 for GDP growth

# out of 14 for wage growth

# out of 14 for job growth











## out of 14 for per capita income

## 10,668 jobs is not enough

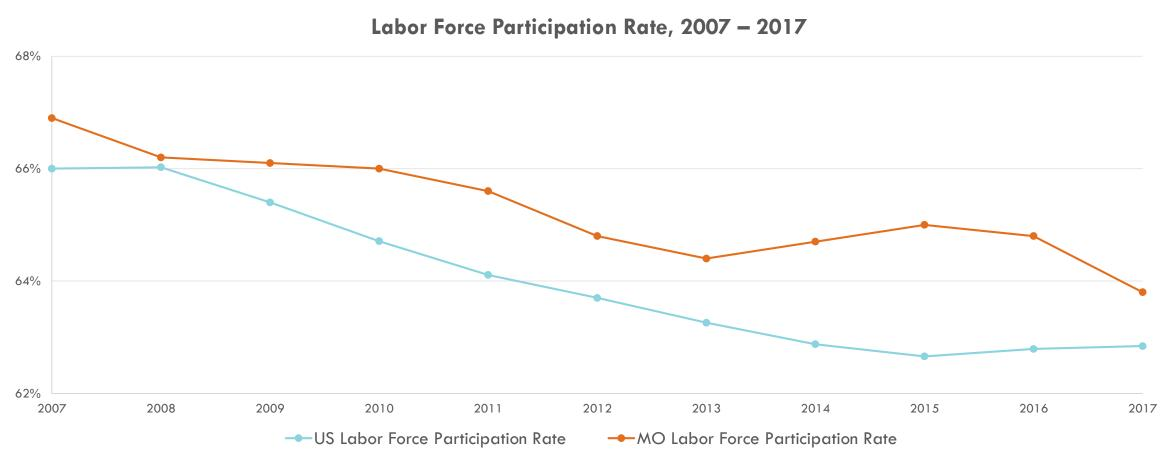
## especially when first place is

26,39/



Having a quality, readily available workforce is the most important factor in economic development today.

## The percentage of Missourians in the workforce is shrinking.



# 7,000 new Missourians in 2016

was the average age of those who moved from another state, well below Missouri's median which ranges from 38-39

### Net Importer



less than a high school diploma high school diploma or equivalent some college, but no degree associate degrees



### **Net Exporter**

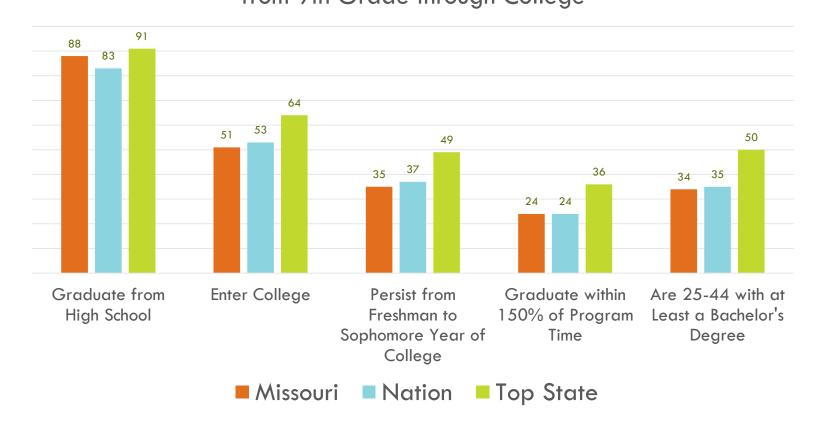
bachelor's degrees masters degrees professional degrees doctoral degrees

Missourians who leave the state are generally better educated than those who move here.

#### Missouri's talent pipeline is leaky.

Although Missouri is above the national average in high school graduation rates, we are below average on students making the transition into college and persisting through college.

### Missouri's Student Pipeline Transition and Completion Rates from 9th Grade through College



## out of 14 for labor productivity



### And the gap between Missouri and the U.S. is widening.

#### Missouri and US Labor Force Productivity (GDP per labor force participant), 2002 - 2017



### Infrastructure is the foundation of the economy, but ours needs work.

## longest highway network in the country in funding per mile

of Missouri's bridges are structurally deficient



#### infrastructure grade from the American Society of Civil Engineers

energy infrastructure grade from the American Society of Civil Engineers The leading cause of electric outages is Severe Weather.

Most common natural hazards are Thunderstorm & Lightning and Flood.

## 59.6 billion

in wastewater and stormwater improvements needed in the next 30 years

### 1.25 million

Missourians don't have access to broadband

We are in a self-defeating cycle.

We have underperforming economic and workforce development policies, embedded within an underperforming economy.

#### Conceptual Framework

Increase the number of people in Missouri's workforce

- Become the best place to live and work
- Connect all Missourians with work

Increase the productivity of Missouri's workforce

- Develop a labor market that works
- Work in a 21st century way
- Build infrastructure to drive economic development

Compete to win

- Work together/compete together
- Create a new approach to economic development

We know which jobs we need to prepare Missourians for — now and in the future.

### Growth will be driven by key industry clusters



Aerospace and Defense



Entertainment and Media



**Education** 



**Agribusiness** 



Financial Services



IT



Automotive and Transportation



**Life Sciences** 



**Health Care** 



**Energy Solutions** 



Cross-Sector
Manufacturing

## We have to transform the Department and work across agencies to compete and win.

## The New DED will be

# Regionally Targeted

# Customer Centric

# Driven

# and Laser Focused

#### Next Steps - Finalized in Next Month

- Administrative Implementation beginning shortly
- Executive Working with the Governor's Office and Cabinet now
- Legislative Will bring recommendations as needed before the General Assembly



#### BEST IN MIDWEST



TALENT FOR TOMORROW